

Key Advatages


- SMD LED Linear light, fashion and beautiful appearance, with the design of increasing heat dissipation to fully ensure the stability and long lifespan of LED fixture.
- Swift's highly distinctive, organic design enables it to be incorporated flexibly into all types of architectural structures.
- Easy to install both on the wall or on the ground via fixation arm. Practical solution for a more flexible response to the needs of lighting design.
- The body is protected by a special antioxidizing treatment for a higher resistance against aggressive agents. Salt spray test being applied to ensure stability of finishing.
- The heat generated by the light source is dissipated by means of a passive cooling system.
- Thanks to its different power, kelvin and beam angle options, can be adapted to most applications of facade lighting.



LIGHT 34

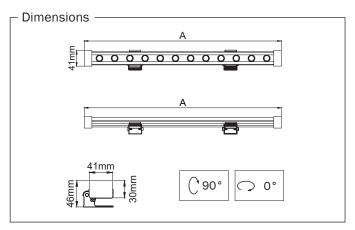
Product Data Sheet

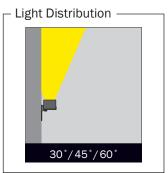
Ceiling Mounted Luminaries





- Direct lighting luminaire for use with LEDs.
- Corrosion resistant aluminium profile body and die-cast aluminium end caps.
- Installation with bracket on floor, walls and ceiling surfaces.
- 24V DC Input system to be supplied by an external driver
- Narrow, medium and wide beam angles available.
- Led colour temperatures are optionally 2700K, 3000K, 3500K, 4000K and 6000K.
- Colour Led options green, red, blue and amber available.
- Suitable for illumination up to 10-meter height.
- Internal silicon gaskets ensure IP protection.
- All external screws are stainless steel.
- Double layer polyester powder paint resistant to corrosion and salt spray fog.







- Up to 124Im/W efficiency.
- High colour consistency: <3 SDCM
- Stainless steel cable gland and mains cable provided with IP68 socket.
- Mechanical aiming lock.
- Flexible adjusting mechanism enables fitting move 90° in one axis.


Swift-X / LGT.130.102

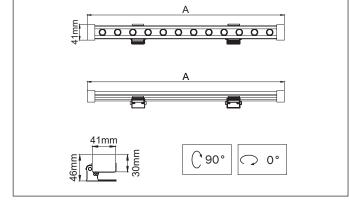
Order Code	Led Type	System Power	mA	No. of Leds /	Lumen Tc=60°	Kelvin	Lenght (A)
LGT.130.102.01	SMD Led	24W	24V	24	2790	2700K	1000mm
LGT.130.102.02	SMD Led	24W	24V	24	2848	3000K	1000mm
LGT.130.102.03	SMD Led	24W	24V	24	2906	3500K	1000mm
LGT.130.102.04	SMD Led	24W	24V	24	2966	4000K	1000mm
LGT.130.102.05	SMD Led	24W	24V	24	3054	6000K	1000mm
LGT.130.102.06	SMD Led	24W	24V	24	1246	Red / Kırmızı	1000mm
LGT.130.102.07	SMD Led	24W	24V	24	1958	Green / Yeşil	1000mm
LGT.130.102.08	SMD Led	24W	24V	24	800	Blue / Mavi	1000mm
LGT.130.102.09	SMD Led	24W	24V	24	860	Amber	1000mm

LIGHT 34

Product Data Sheet

Ceiling Mounted Luminaries



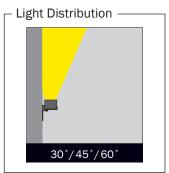


Dimensions -





- Direct lighting luminaire for use with LEDs.
- Corrosion resistant aluminium profile body and die-cast aluminium end caps.
- Installation with bracket on floor, walls and ceiling surfaces.
- 24V DC Input system to be supplied by an external
- Narrow, medium and wide beam angles available.
- Led colour temperatures are optionally 2700K, 3000K, 3500K, 4000K and 6000K.
- Colour Led options green, red, blue and amber available.
- Suitable for illumination up to 10-meter height.
- Internal silicon gaskets ensure IP protection.
- All external screws are stainless steel.
- Double layer polyester powder paint resistant to corrosion and salt spray fog.





- Up to 124Im/W efficiency.
- High colour consistency: <3 SDCM
- Stainless steel cable gland and mains cable provided with IP68 socket.
- Mechanical aiming lock.
- Flexible adjusting mechanism enables fitting move 90° in one axis.

Swift-L / LGT.130.102

Order Code	Led Type	System Power	mA	No. of Leds /	Lumen Tc=60°	Kelvin	Lenght (A)
LGT.130.102.10	SMD Led	12W	24V	12	1395	2700K	520mm
LGT.130.102.11	SMD Led	12W	24V	12	1424	3000K	520mm
LGT.130.102.12	SMD Led	12W	24V	12	1453	3500K	520mm
LGT.130.102.13	SMD Led	12W	24V	12	1483	4000K	520mm
LGT.130.102.14	SMD Led	12W	24V	12	1527	6000K	520mm
LGT.130.102.15	SMD Led	12W	24V	12	623	Red / Kırmızı	520mm
LGT.130.102.16	SMD Led	12W	24V	12	979	Green / Yeşil	520mm
LGT.130.102.17	SMD Led	12W	24V	12	400	Blue / Mavi	520mm
LGT.130.102.18	SMD Led	12W	24V	12	430	Amber	520mm